

International Journal of

INTELLIGENT SYSTEMS AND APPLICATIONS IN ENGINEERING

ISSN:2147-6799 www.ijisae.org Original Research Paper

Using IoT-Implement Intensive Care for Air Conditioners with Machine Learning

¹Dr. Nripendra Narayan Das, ²Dr. K. Somasundaram, ³Mrs. S. Hemamalini, ⁴Dr. K. Valarmathia, ⁵Dr. G. Nagappan, ⁶Dr. S. Hemalatha and ⁷Dr. Kamal Gulati

Abstract: This study suggests a survey on air conditioner intensive care to check defects As the globe becomes increasingly technologically advanced, various electronic application gadgets are invented and used by individuals. New technological devices are infiltrating our personal life at an increasing rateIt results in the development of an increasing number of electronic gadgets. This necessitates gadget maintenance; otherwise, the devices may be damaged. These electrical gadgets can be serviced by a device expert. The average individual is incapable of anticipating and resuming the functioning of electrical equipment. However, the full scenario, as well as the device's specialist, cannot be attempted in a timely manner. These factors need the purchase of a new equipment. This suggested project will provide a method for preventing electrical equipment failure and replacement. This project uses the Machine language approach to analyses the device's condition and monitoring on a daily basis, comparing it to predetermined machine parameter values. If a difference is discovered between the estimated and predefined state, the machine must be fixed before it fails. The suggested technology calculates the variance and alerts the invented firm and the end user, allowing them to take action before the equipment malfunctions. The Internet of Things (IoT) was used in conjunction with a machine learning algorithm to communicate between gadgets and the enterprise or user. The benefit of this job is that it prevents machine failure, extends the machine's life, and avoids expert repairs that are incorrect. Because it takes a long time to monitor and find defects, the idea of machine learning is employed, which entails the study of machines in order to detect errors quickly. This project shows a simple home-controlled air conditioner system with an IoT device that enables for periodic defect monitoring.

Keywords: Internet of Things, machine learning, home automation

1. Introduction

The energy consumption of electrical equipment in large-scale buildings is currently enormous, particularly in the area of air conditioning. Year after year, the percentage of it grows. Simultaneously, there exist a number of inexplicable events in the usage of energy. There are several flaws in accurate real-time energy consumption assessment and energy-saving air

¹Professor, 'Department of Information Technology, Manipal University Jaipur, Rajasthan, India conditioning control. As a result, the standards for measuring and auditing energy use will not be implemented on time. As a result, it's more vital to keep an eye on the building and reduce the amount of energy used by air conditioning. People's capacity to attain their full potential is limited by their lack of access to contemporary energy services. Approximately 1.3 billion people lack access to electricity, while 2.9 billion rely on conventional heating and cooking sources. The majority of these people live in what may be considered as rural areas.

Electrification software has been created in a number of nations to help individuals gain access to electricity. Even with ambitious projects like India's Ravi Ghandi Rural Electrification Programmed, many, particularly the rural poor, would remain 'under the cable,' unable to pay to connect to the grid. Due to population increase, the number of individuals without access to electricity is not predicted to decrease by 2035.

Support Vector Machine (SVM) is one of the most important technologies for accurately predicting air conditioning demand to increase building energy savings and a vital tool for ensuring air quality.

The linear regression approach, exponential smoothing

²Professor, Institute Of Information Technology, Saveetha School Of Engineering, Simats, Chennai, Tamil Nadu, India

³Associate Professor/ CSE, Panimalar Institute of Technology, Chennai, Tamil Nadu, 600123, India

⁴CSE, Panimalar Engineering College, Chennai, Tamil Nadu, India

⁵Professor & Head, Department of Computer Science and Engineering, Saveetha Engineering College, Chennai, Tamil Nadu, 600127, India ⁶Professor, Department of Computer Science and Engineering, Panimalar Institute of Technology, Chennai, Tamil Nadu, 600123, India

²Associate Professor, Amity University, Noida, Uttar Pradesh, India ¹nripendradas@gmail.com/²soms72@yahoo.com/

³shema.pit@gmail.com/4valarmathi_1970@yahoo.co.in/

⁵nagappan.cse@saveetha.ac.in/6pithemalatha@gmail.com/

drkamalgulati@gmail.com

²ORCiD ID: 0000-0002-0429-7759 / Orcid ID: 0000-0002-1186-1426

method, and transfer function method are the most used methods for predicting air conditioning load thus far.

2. Literature Survey

[1] Bass Abushakra proposed an innovative means of projecting and measuring the energy performance of large commercial and institutional buildings as an alternative to utilizing current complex energy modeling programs like DOE-2 and BLAST, or simpler ways like monitoring monthly electricity bills. In terms of their potential application by energy analysts, the techniques are easy and practical. To empirically model dynamic building thermal performance, the Stepwise Multiple Linear Regression (SMLR) is used; the Fourier series is used to predict (extrapolate) internal loads; the Monte-Carlo Simulation is used to deal with the probabilistic prediction of internal loads; and a new approach to normalizing weather conditions is used in the method.

The method can predict a building's energy performance before it is retrofitted, identify appropriate energy conservation measures, and quantify future energy savings.

Advantage--An alternative to existing comprehensive energy modeling packages.

The processes are simple and practical in terms of their possible application by energy analysts.

The Stepwise Multiple Linear Regression (SMLR) is used to experimentally estimate the dynamic thermal performance of a structure..

Disadvantage—It is not possible to "predict" in the true sense of the word. The lengths of both training and prediction are not optimal. Model test cells and single zone dwellings were the only places where UpdraftSystemsprototypes were used.

[2]As a pre-processing step to machine learning, Lei Yu demonstrated that a strategy for feature selection is useful in lowering dimensionality, eliminating unnecessary data, increasing learning accuracy, and enhancing result comprehensibility. However, the recent growth in data dimensionality puts many existing feature selection approaches to the test in terms of efficiency and efficacy.

They established a new notion called predominant correlation and proposed a speedier approach for identifying important characteristics and redundancy among relevant features without using pairwise correlation analysis in this paper. Extensive comparisons with other approaches utilising real-world data demonstrate the efficiency and usefulness of this strategy.

Advantage--Feature selection reduces dimensionality

when used as a preprocessing step before machine learning.

Increasing learning accuracy by removing extraneous data. Improving the readability of the final product.

Disadvantage--Increased dimensionality of data is a significant difficulty. The performance of learning algorithms suffers when there is a lot of data.

[3] In terms of Wi-Fi networking, Zeeshan Abbas and Wonyong Yoon provided a suggestion for energy-saving techniques for the net of things. The net of things (IoT) is an rising key generation for future industries and theses' regular lives, in which a diffusion of battery-operated sensors, actuators, and clever objects are related to the internet to offer services like cellular healthcare, shrewd transportation, and environmental tracking, among others. Due to the fact electricity financial system is essential for these battery-powered IoT gadgets, IoTrelated requirements and studies have concentrated on tool energy conservation. This newsletter presents a entire evaluate of strength-saving concerns and answers within the use of several Wi-Fi radio get admission to technologies for IoT connection, inclusive of 3GPP system type communications, IEEE 802.11ah, Bluetooth Low strength (BLE), and Z-Wave. They combed via the literature in the fields of requirements, educational research, and industrial improvement to structurally outline strength-saving options based on a number of technical criteria.

We also make pointers for destiny observe inside the vicinity of energy conservation in wireless networking-primarily based IoT.

Advantage-- electricity performance is vital for these battery-restricted IoTdevices, for that reason the structure precise of strength-saving answers is primarily based on a number of technical factors. Destiny research instructions in Wi-Fi networking-based IoT power conservation demanding situations.

Disadvantage— because devices in such IoT networks will regularly run on battery power, electricity efficiency is obviously a top precedence in tool management. In a few ways, IoT community features and deployment situations are more complicated than traditional WSNs..

[4] A clever grid-based totally survey on big facts electricity become conducted. The most essential issue of human life is energy. Power within the smart grid is coupled with the electrical grid in a sizeable manner, regarding sensors, deployment strategies, clever meters, and real-time statistics processing. It creates information at a fast price, in a huge volume, and in a wide range of formats. We furnished a quick assessment of large data, huge data architecture, clever grid, massive data structure for smart grid and its benefits, in addition to

massive information programs in the smart grid environment and destiny troubles inside the strength sector and smart grid verbal exchange in this article.

Advantage-- huge records technology identifies statistics correlations so one can research greater about the underlying causes. Big records era has proven to be a mighty facts-driven tool for an expansion of phenomena.

Disadvantage— records volumes in the electricity gadget have exploded, ensuing in gaps and problems. Information processing is a key undertaking that grows as the amount of statistics grows.

[5]In a singular controlled environment room, A.Arens, F.S.Bauman, L.P.Johnston, and H.Zhang verified the checking out of localized air flow structures. They describe the thermal comfort and air distribution overall performance of two fairly new occupant-managed localized ventilation (additionally called job ventilation) systems on this paper.

the first is a raised-floor distribution machine that distributes air thru ground grilles, and the second one is a desk-installed device that distributes conditioned air on the laptop stage. The experiments were performed in a new managed surroundings chamber (CEC), which has unique abilities for reading space conditioning and thermal comfort in office settings. The temperature and air velocity distributions had been measured in a mockup of an ordinary partitioned open-plan office, and the outcomes have been presented under a ramification of machine- and regionally controlled circumstances. The degree of environmental control and range of occupant comfort levels produced in the workstations are defined the usage of comfort version predictions. The results also are compared to those of a conventional ceiling supply system.

Advantage— The experiments looked at how deliver quantity, role, deliver vent orientation, deliver/go back temperature differential, warmness load density, and workstation length and format affected supply. Amongneighboring workstations, temperature variations of 1–2.five°C were detected, and local air velocities within the area of outputs might surpass 3 m/s.If fastidiously understood, such wide values might contravene existing consolation standards (ASHRAE, 1981; ISO, 1984).

Disadvantage— but, due to the fact those structures convey the nearby temperature conditions inside the workstations beneath the direct manipulate in their users, it's far advised that such systems be exempted from the standards.

[6]primarily based on a human response studies in a hot and humid weather, Yang B, Sekhar SC, and Melikov AK proposed a ceiling-established individualized ventilation system coupled with a secondary air distribution gadget. Recent studies have proved the benefits of customized ventilation (PV) structures in terms of thermal comfort and indoor air fine. The barriers and bounds encountered in the integration of PV structures with the work station had been appeared as one of the hurdles to extensive spread acceptance by way of architects and HVAC designers. A newly constructed ceiling-set up PV machine overcomes the issues and offers a practical answer whilst preserving a number of the PV device's apparent advantages. In a area Environmental Chamber, tropically acclimatized participants were used to assess the temperature surroundings, air motion, and air satisfactory for a ceiling-installed PV machine. Concluded that such structures are exempt from the necessities. Whilst PV airflow costs had been raised, neighborhood and emotions have been complete-body warmness minimized. While the PV airflow fee changed into raised or the temperature become reduced, the inhaled air temperature changed into considered to be cooler, and the perceived air excellent and freshness progressed.

Advantage-- through putting the PV ATDs at the ceiling without delay above and below the control of the occupants, conditioned outdoor air is now introduced to them through the downward momentum of the air.

The air-conditioning and air-distribution gadget provides extra cooling inside the area while also retaining a higher ambient temperature, saving energy.

Disadvantage— The findings of this examine deliver designers and specialists the facts they need to broaden PV structures.

[7] In an open administrative centre, L. James Lo and AtilaNovoselac cautioned a concept for localized airconditioning with occupancy management. This layout investigates the feasibility of dividing an open cubicle workplace into zones the usage of targeted airflow as opposed to partition walls. The strength and indoor air quality troubles had been addressed the usage of a computational fluid dynamics (CFD) version to simulate localized airflow in a cubicle place of business. The findings advise that (1) localized airflow is feasible for zoning, (2) localized airflow can bring about each temperature and pollutant awareness segregations, (three) temperature segregations can keep power while blended with occupancy-based totally HVAC manage, and in the end (four) restrained air mixing between zones can offer a singular way for higher air flow and indoor contaminant manage.

Advantage-- The airflow CFD evaluation offers jet validation, zonal speed and temperature profiles, and solutions if localized airflow zoning is practicable. The have an impact on of localized airflow on indoor air

great is in addition investigated the usage of CFD pollutant evaluation. whilst centered airflow is mixed with occupancy control, the DOE2 power analysis gives you expected HVAC strength use, addressing the issue of whether any electricity savings are plausible.

Disadvantage-- The energy simulation produces a larger averaged temperature distinction than the CFD airflow research, which produces a smaller distinction. Fortunately, due to the almost linear, the real cooling power savings for the state of affairs may additionally still be approximated. This linearity is attributable to the reality that the lower of outside conductive warmth advantage money owed for the widespread bulk of the electricity savings.

[8]Ron Kohavi and George H.John presented a way for characteristic subset selection the use of synthetic intelligence wrappers .A studying algorithm is confronted with the problem of selecting a applicable subset of functions on which to focus its interest while disregarding the rest within the function subset selection problem. A characteristic subset choice technique have to evaluate how the set of rules and the schooling set have interaction to get the finest capacity overall performance with a certain gaining knowledge of algorithm on a specific education set. They inspect the relationship between relevance and most desirable feature subset selection. Our wrapper approach appears for the maximum suitable function subset for a given set of rules and area. The wrapping method's virtues and shortcomings are mentioned, in addition to a succession of better designs. They as compared the wrapper approach to induction without feature subset choice to remedy, a function subset selection clear out approach. the two households of induction algorithms utilized,

selection bushes and Naive-Bayes, produce massive upgrades in accuracy for specific datasets.

Elsevier science B.V. is a scientific writer based inside the Netherlands.

Advantage— we illustrate how splitting relevant traits into two organizations, weak and strong, facilitates us better realize the problem by means of mentioning flaws in previous definitions of relevance. We checked out principal techniques to feature subset selection: the clear out and wrapper methods and we seemed into every one in depth.

Disadvantage-- The wrapper approach is especially sluggish, that is a drawback.it's far possible to appoint less luxurious accuracy estimation techniques, including holdout, or lessen the range of folds, for bigger datasets. The search for a respectable subset takes place over a enormous vicinity.

3. Proposedwork

A novel system is built in the suggested system to identify the problem of A/C utilizing embedded IoT. We are forecasting the number of persons travelling through a location or a room in this article. To do so, we'll need to gather some information on the people in the room. While there may be an issue with dividing A/C when a large number of people are in one room, there may be a problem with splitting A/C when a large number of people are in one room. As a result, we need to figure out what went wrong with the A/C. We do this by looking at the temperature, gas, flow current, and people's availability. A/C performance is checked based on human incidence. If an issue occurs, an email will be the appropriate person automatically. sent to

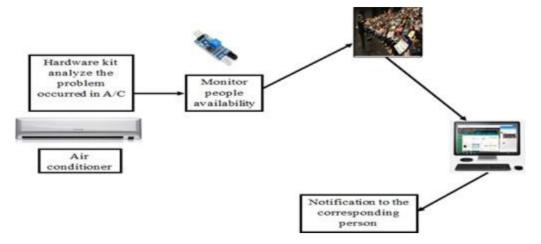


Fig.3 Architecture diagram

4. Proposed Methodology

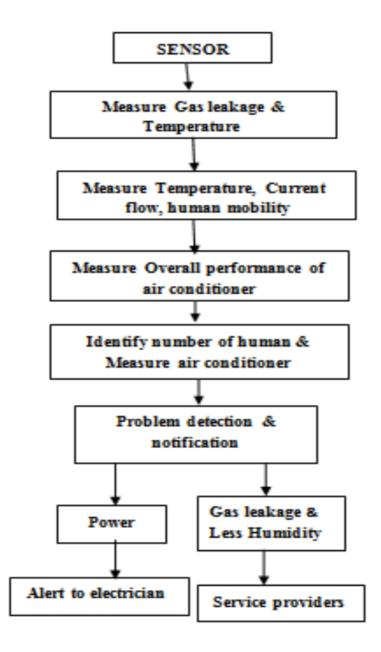


Fig.4 Module Diagram

TEMPERATURE GASEMBEDDED 41 & INTERFACE

In this module, Temperature & Gas sensor is interfaced through embedded hardware interface to measure current room temperature and any gas leakage in the Air conditioner Instrument. The main objective of this module is the identify the overall performance of the Air conditioner instrument. So only we are measuring two major critical factors. Room temperature will measure the cool air flow of the AC Device and Gas sensor measuring will detect any gas leakage in the Air conditioner device. The sensor details are specified in detailed as below.

Sensors of the LM35 series are precision integratedcircuit temperature sensors whose output voltage is linearly proportional to the Celsius temperature. The LM35 operates over a 55-150 C temperature range. Gas sensors use two to four electrodes that are in contact with an electrolyte and can be controlled by any microcontroller. By using an LM35 temperature sensor you can easily create a digital thermometer. A porous hydrophobic membrane, connected to both the electrolyte and the ambient air, is used as an electrode when a precious metal with a large surface area is applied to it.

There are some sensors that utilize chemical electrolytes, but the most common are those that use mineral acids. The electrodes and housing are usually enclosed in a plastic housing with a gas entry hole and electrical and connections. gas

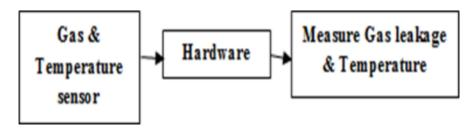


Fig.4.1 Temperature & Gas Embedded Interface

4.2 CURRENT HUMIDITY **EMBEDDED** INTERFACE

This module uses an integrated hardware interface to connect a current and humidity sensor to detect the current flow of the AC current in the room as well as the room's humidity The primary goal of this module is to determine the overall performance of the air conditioner. So we're simply looking at two important determinants.

Humidity Sensor will detect the humidity in that room, while Current Flow will measure any change in current flow or voltage that might alter the flow of the air conditioner. The sensor information is provided as follows.

A current sensor detects electric current in a wire (AC or

DC) and creates a signal proportionate to it.

This resulting signal may be in the form of analogue voltage, current, or even a digital output. This signal can then be used with an ammeter to measure the current, or it can be saved for later analysis and use, or it can be used for control.

Humidity refers to the amount of moisture in air or other gases. Absolute humidity is defined as the amount of water vapor in relation to the volume of air or gas. Dew point is the temperature and pressure at which a gas begins to condense into a liquidIt is the ratio between the moisture content of air and the saturated moisture content at a given temperature or pressure that is used to describe humidity.



Fig.4.2 Current & Humidity Embedded Interface

4.3 HUMANOCCURRENCEEMBEDDEDSENSORI NTERFACE

In this module, an infrared sensor is used to analyses the human motion pattern in order to calculate the total number of individuals in the room. This approach will be used to determine the number of persons in the room.

The main purpose of this module is to figure out how many people are in the room, which is required to figure out how efficient the air conditioner is. Two sensors are installed to count the number of people who enter and depart at any particular moment. This will show you how many people are in the room at any one time.

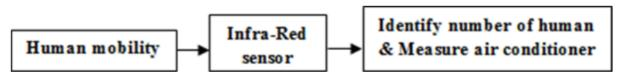


Fig.4.3 Human Occurrence Embedded Sensor Interface

The sensor specs are as follows: The IR sensor is a simple device that detects infrared light reflected off an object using a photo-transistor set to the same frequency as the light. Although the LED is placed close to the photo-transistor, the light it generates does not shine directly into it. Appropriate resistance values are connected in series with the LED to limit current flow and the photo-transistor to display a voltage drop as a function of distance from the object in front of the sensor. The effective range of the sensor is only a few millimeters. Object detection is improved by placing a reflective surface between the item and the sensor. The output signal lowers considerably when an object passes between the sensor and the reflecting surface.

4.4 MACHINELEARNINGANALYSIS

In this session, we use machine learning to analyse the numerous aspects that influence the performance of air conditioners. The following are the factors: 1. Room temperature, 2. Air Conditioner gas leakage, 3. Current flow from EB linked to the Air Conditioner, 4. Humidity of the Room, and finally 5. Infrared Sensor to analyse

human motion in the room. These are the parameters that must be studied and compared in order to pinpoint the particular problem and generate a corresponding warning. The final results are mapped using a Machine learning method and the fundamental cause for this issue is also highlighted. The priority of the problem is determined by comparing it to the set of guidelines in this data analysis section.

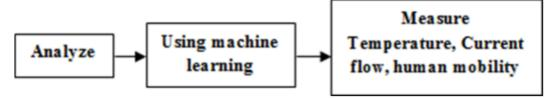


Fig.4.4 Machine Learning Analysis

4.5 MAILER& NOTIFICATION SYSTEM

The problem of the issue is recognized using Machine Learning Algorithms through comparisons, and then alert alerts are sent to the appropriate persons based on the problem found. If the major issue is a lack of power, the electrician is notified .If there are more people than the allowed number, the problem is with the AC's capacity, thus either the influx of people must be regulated or the high-capacity AC must be replaced with current air conditioners. If a gas leak is discovered, and a high temperature or low humidity is observed despite the presence of fewer individuals in the room, an air conditioner service must be performed, and a notification must be sent to the service providers.

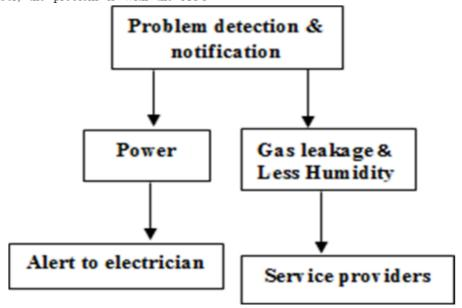


Fig.4.5 Mailer & Notification System

I. IMPLEMENTATIONOFMODULES

5.1 GASINTERFACE

Through electrodes in contact with an electrolyte, it

detects gas leaks in the air conditioner.

The electrode makes contact with both the electrolyte and the ambient air, which is measured on a regular basis.







5.2 IR INTERFACE

It counts the number of people who enter and exit the room and displays the value in numbers individually.

Temperature Interface



The cool air flow of the AC unit will be measured using a temperature sensor. The current room temperature is measured via an integrated hardware interface.






5.3 CURRENT INTERFACE

Any change in current flow or voltage that affects the flow of the Air Conditioner will be detected by the current sensor.

5.4 HUMIDITY

A water vapor detector detects the presence of water vapor in air or other gases and provides immediate feedback





5. Conclusion

This suggested project will provide a method for

preventing electrical equipment failure and replacement. This project uses the Machine language approach to analyse the device's condition and monitoring on a daily basis, comparing it to predetermined machine parameter values.

References

- [1] A. Rabl and A. Rialhe, "Energy signature models for commercial buildings: Test with measured data and interpretation, "Energy vol.19,no.2,pp.143 154,Aug.1992.
- [2] Y.Leiand H. Liu, "Feature selection for highdimensional data: A fast Correlation-based lter solution, "inProc.20thInt.Conf.Mach. Learn.(ICML), Washington, DC, USA, 2003, pp.856 863.
- [3] K.Wangetal., 'AsurveyonenergyInternet:Architecture, ap proach, and emerging technologies, "IEEESyst .J., to be published, doi:10.1109/JSYST.2016.2639820.
- Jiang, K. Wang, Y. Wang, M.Gao, and Y.Zhang, ``Energybigdata:Asurvey,"IEEE Access,vol. 4,pp. 3844 3861,Aug.2016.
- [5] E. A. Arens, F. S. Bauman, L. P. Johnston, and H. Zhang, "Testing oflocalized ventilation systems in a new control led environment chamber, "Indoor Air, vol.1,no.3,pp.263 281,Sep.1991.
- [6] B.Yang, C.Sekhar and A. K. Melikov, 'Ceiling mounted personalized ventilation system in hot and humid climate an energy analysis, "Energy Buildings, vol.42,no.12,pp.2304_2308,Dec.2010.
- [7] L. J. Lo and A. Novoselac, "Localized air-conditioning with occupancy control in an open office," EnergyBuildings,vol.42,no.7, pp. 1120 1128, Jul.2010.
- [8] R.KohaviandG. H.John, "Wrappersforfeaturesubset selection,"Artif.Intell,vol. 97,nos.1 2, pp.273 324,1997.