

ISSN:2147-6799

International Journal of INTELLIGENT SYSTEMS AND APPLICATIONS IN ENGINEERING

www.ijisae.org

**Original Research Paper** 

# Design a Model to Analyze Open Source Nodejs IoT Frameworks

## Mr. Mirza Salman Baig\*<sup>1</sup>, Dr. Rajeev G. Vishwakarma<sup>2</sup>

Submitted: 26/11/2023 Revised: 28/12/2023 Accepted: 10/01/2024

Abstract: This paper presents a preliminary analysis of four open source IoT development frameworks, focusing on challenges in IoT development like heterogeneous devices and protocols. It highlights the importance of frameworks in helping developers build IoT applications, especially for small and medium businesses looking to create cost-effective solutions. The study emphasizes the popularity of Raspberry Pi in IoT development due to its affordability, despite the limitations of IoT devices in terms of power, memory, and processing capabilities. The paper also addresses significant security concerns in IoT networks, including the vulnerability of these networks to attacks that can disrupt functions and affect network topology. Furthermore, it discusses the need for lightweight security mechanisms in IoT due to the constrained nature of devices. Additionally, the paper proposes a new model called Authority Service Delivery Platform (ASDP) for enhancing the performance of e-governance applications. The focus then shifts to IoT middleware's role in bridging different IoT systems, facilitating communication and cooperation. The proposed nCube, based on the oneM2M standard, enables sensing and actuation capabilities in IoT devices and is available on GitHub, highlighting the potential for standardized IoT product and application development.

Keywords: IoT, Authority Service Delivery Platform, Raspberry Pi, nCube, oneM2M, Networks to Attacks.

#### 1. Introduction

The Internet of Things (IoT) market is rapidly expanding, with an ever-increasing array of connected devices. This surge has prompted software companies to shift their focus towards developing IoT solutions. However, IoT development is fraught with challenges due to the diversity of devices, protocols, and software involved. Various frameworks are available to aid developers in creating IoT applications, including several open-source options that are particularly appealing to small and medium-sized enterprises seeking cost-effective solutions. This paper presents an initial analysis of four open-source IoT development frameworks. These frameworks were used to implement a sample of three IoT applications, which were then evaluated against a basic set of IoT requirements. The study particularly focuses on IoT development for Raspberry Pi, a popular and affordable platform.

The Internet of Things (IoT) connects a vast array of physical devices, typically categorized as sensors, which gather data from the physical world, and actuators, which perform actions to alter the physical world's state. The IoT landscape has seen significant growth, with current estimates indicating 20.6 billion connected devices generating 5 quintillion bytes of data daily. This growth has led software companies to pivot towards creating IoT solutions. Unlike conventional software applications that

rely on standard computing infrastructures like clouds, servers, and personal computers, IoT applications are based on a wide range of devices. These range from simple microcontrollers to high-end devices like Raspberry Pi and Beaglebone, which boast multi-core processors and substantial memory, capable of running full operating systems. The IoT ecosystem also encompasses a diverse array of applications across various domains and industries, necessitating appropriate software development tools, practices, and frameworks to handle the hardware and software diversity effectively. Numerous software development frameworks, many of which are open-source, have been proposed to bridge this gap. However, these frameworks vary in their targets, application domains, and support for IoT application development, making the choice of an appropriate framework for a specific IoT application a challenging task.

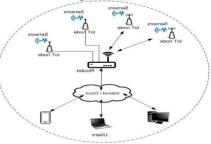


Fig 1: Idea behind the IOT.

From home and business security, mechanical hardware and medical services, to air travel, protection and amusement, the Internet of Things has spread quickly across business areas. Node.js is particularly valuable in IoT as this field keeps on filling in ubiquity. Whenever a client has endpoints running Node.js in the field —

<sup>&</sup>lt;sup>1,2</sup>Department of Computer Science and Engineering

<sup>&</sup>lt;sup>1</sup>Research Scholar, Dr. A. P. J. Abdul Kalam University, Indore <sup>2</sup>Research Supervisor and Pro Vice-Chancellor, Dr. A. P. J. Abdul

Kalam University, Indore, (M.P.), India. E-mail Id: <sup>1</sup> eng.mirza@gmail.com, <sup>2</sup>rajeev@mail.com

<sup>\*</sup> Corresponding Author: Mr. Mirza Salman Baig

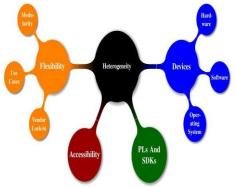
Email: eng.mirza@gmail.com

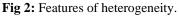
regardless of whether it be in chipset or a stand/gadget they need to guarantee their applications are running, and doing so viably.

#### **1.1 Gadget Restrictions**

A heterogeneous stage ought not confine gadgets to a particular bit of equipment or working framework. To accomplish a high heterogeneity and deliberation, stages should

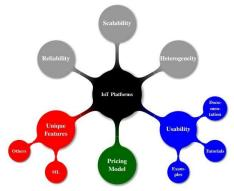
work with numerous OSs like Windows, macOS and various conveyances of Linux. Heterogeneity is additionally restricted if a stage relies upon software that is running on just explicit equipment and OSs.





## **1.2 Usability and Pricing**

Particularly for big business clients, the help offering for a stage is significant. A functioning local area clients may request help or best practices are benefits also. For famous items, stackoverflow.com is an extraordinary decision to request help, however for less mainstream items or just less known suppliers, an own local area stage could bode well.



## Fig 3: Usability and pricing features.

The dependability segment begins with "Replication and Availability", "Verification and Authorization" and "Encryption" that each will be evaluated dependent on the culmination of the execution (not, halfway or totally actualized). The "Security History" will be evaluated on the presence of past security episodes and outsider security testing like reviews. The upkeep is appraised by a mix of the distributer and the advancement status just as age and current improvements of the stage.

# 2. Literature Review

Ndukwe et al. (2020) explore the integration difficulties of sustainable energy sources such as solar and wind into power systems, highlighting their environmental conditioninduced variability. They stress the importance of energy storage systems in hybrid power systems that combine conventional and renewable energy sources for managing supply fluctuations, frequency control, and load balancing. Challenges faced by these systems, spread across vast and often harsh terrains, include power quality, voltage tolerances, and grid synchronization. [4]

Mohamed et al. (2020) provide an in-depth analysis of SCADA systems' architecture, comprising field sensors for data gathering, Remote Terminal Units for data processing, Master Terminal Units for data management and humanmachine interaction, and communication channels for data exchange among these units. [5]

Silva et al. (2019) introduce an IoT-based architecture tailored for smart solutions, encompassing user interfaces, devices, and middleware. This architecture was tested in scenarios involving monitoring of water and electricity consumption and LED-based interfaces. [6]

Alvisi et al. (2019) developed a smart water metering solution employing an interoperable IoT middleware based on Edge computing. This solution uses Raspberry Pi, LTE, and various wireless modules such as LoRa to enhance interoperability across diverse wireless protocols. [7]

Benayache, as referenced by Souza, proposed a microservice middleware for IoT applications in smart wireless sensor networks. This middleware, drawing inspiration from artificial neural network architecture, addresses issues of heterogeneity and interoperability while enabling dynamic service integration. [8]

Cimino et al. (2019) presented a middleware that merges high-performance computing with IoT systems. This middleware, based on Java/Android, was tested in scenarios with an increasing number of connected sensors and devices under multiple concurrency conditions. [9]

Ngu et al. (2019) conducted an extensive survey of existing IoT middleware, categorizing them into service-based, cloud-based, and actor-based types. They also discussed the challenges in developing IoT middleware, such as dealing with device heterogeneity and ensuring support for composition, scalability, and security. [10]

Razaque et al. (2016) emphasized the critical role of middleware in IoT, enabling the connection of a vast array of heterogeneous devices through various networks and platforms. They outlined functional, non-functional, and architectural requirements for IoT middleware and evaluated existing middleware solutions against these criteria. [11]

Gao et al. (2013) proposed a new multicast protocol for energy efficiency in real-time wireless sensor networks, introducing a virtual multicast zone and a method for developing an efficient multicast tree, showing enhanced performance compared to existing protocols. [12]

He et al. (2010) introduced the concept of failure probability into the target coverage problem of sensor networks to improve system reliability. They devised a heuristic algorithm for  $\alpha$ -Reliable Maximum Sensor Covers, allowing for a balance between system reliability and energy usage. [13]

Shelke et al. (2013) addressed the expansion of wireless sensor networks across various applications, noting the energy management challenges due to battery constraints. They stressed the need for efficient energy management in fields such as environmental monitoring and intelligent vehicle parking. [14]



Fig 4: Graphics of IOT.

Sharma et al. (2016) discuss the growing importance and utility of Wireless Sensor Networks (WSNs) in automation and remote monitoring. The effectiveness, performance, and lifespan of WSNs depend heavily on their deployment. Their research provides insightful analysis on deployment strategies and operational comparisons of models, especially in military and civilian applications using microsensor systems. Communication protocols, crucial for network dissemination, are also examined, highlighting protocols like LEACH that distribute energy load evenly and enhance scalability and robustness in dynamic networks. [15]

Liao et al. (2015) emphasize the significance of costeffective yet efficient sensor networks. They propose a full-coverage monitoring area using a sensor deployment scheme that considers factors like sensor node density and energy balance, utilizing ant colony optimization algorithms. [16]

Ayadi (2011) notes the challenge in achieving reliable Transport Control Protocols in WSNs due to constraints like low computing power and high energy consumption. The study by Cardei et al. (2005) focuses on dynamic sensor sets in WSNs, presenting heuristics for efficient set calculation to extend network life. [17]

Wang and Chen (2013) address the system architecture of WSNs, focusing on the importance of nodes and the Predicted Transmission Count metric in cluster head selection, which affects network clustering and packet delivery. [18]

Rashed et al. (2012) state that energy consumption is crucial for the lifespan of WSNs. They introduce the Cluster Based Hierarchical Routing Protocol, enhancing network life and efficiency compared to LEACH. [19]

Sendra Compte et al. (2011) discuss the growing popularity of WSNs and the challenges of energy consumption, reviewing power and energy optimization strategies across device hardware, transmission, MAC, and routing protocols. [20]

Shih et al. (2001) highlight the widespread use and design challenges of micro sensors in applications like area sensing and medical monitoring, focusing on energyconstrained devices in military surveillance. [21]

Liu et al. (2005) present the Q-MAC protocol for reducing energy consumption in multi-hop WSNs, using Quality of Service to prioritize network services. [22]

Hu et al. (2010) design the RA-MAC algorithm for robust WSNs, optimizing energy use based on link quality.

Xia et al. (2011) explore the challenges of localization in WSNs, proposing the Energy-Efficient Opportunistic Localization system for balancing power consumption and accuracy.

Zhang et al. (2008) use an adaptive anchor node and localization algorithm for cost-effective and energy-efficient distance measurement in WSNs. [23]

Chamam et al. (2009) focus on reducing energy dissipation and extending network life in sensor networks. They address the optimal allocation of sensor states in clusterbased networks, seeking energy-efficient topologies for increased network longevity. [24]

# 3. NodeJS Microservices Communication

Developing robust applications in JavaScript involves dynamic programming, where the application size tends to expand rapidly due to frequent feature additions, updates, and bug fixes. This often necessitates the recruitment of additional developers, complicating the project. Simply structuring the application with modules and packages does not sufficiently streamline it. A more effective approach is to break down the large, monolithic structure into smaller, independent program segments. This is where microservices, particularly within the Node.js ecosystem, become beneficial. In software development, microservices represent a form of service-oriented architecture (SOA) where the application is built as a collection of interconnected services. This architectural style uses lightweight protocols and finely-grained services. By decomposing the application into smaller, more manageable services, microservices enhance the

modularity and facilitate easier maintenance and scalability of JavaScript applications.

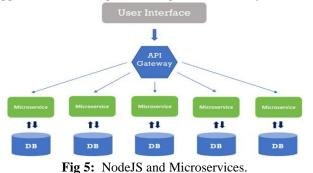
#### **3.1 Five Rules of Microservices**

The necessities for microservices can be summarized in five principles;

- 1. Zero-design: any microservices framework will probably have many administrations. A manual setup of IP locations, ports and API capacities is just infeasible.
- 2. Highly-excess: administration disappointments are basic in this situation. So it ought to be modest to have duplicates of such administrations at removal with appropriate fizzle over systems.
- 3. Fault-open minded: the framework ought to endure and nimbly handle miscommunication, mistakes in message preparing, breaks and that's just the beginning. Regardless of whether certain administrations are down, the wide range of various random administrations should even now work.
- 4. Self-recuperating: it's typical for blackouts and disappointments to happen. The execution ought to naturally recuperate any lost help and usefulness.
- 5. Auto-disclosure: the administrations ought to naturally distinguish new administrations that are acquainted with the framework to begin correspondence without manual intercession or vacation.

## 3.2 Connection between nodejs and microservices

Microservices allow developers to construct software in smaller, manageable segments. A key advantage of this approach is the ability to develop each component or unit of the application using different programming languages and by distinct teams. This method is particularly beneficial for larger teams, as it enables them to update, scale, and test each microservice independently. The core concept of microservices involves creating small, functional pieces of an application, which stands in stark contrast to the traditional monolithic approach where an application is developed as a single, unified entity.



Microservices provide organizations with the agility to surpass the efficiencies of traditional development models. This approach, while not new, is a form of Service-Oriented Architecture (SOA) that involves independent entities, technologies, and vendors communicating over a network. Node.js, an asynchronous event-driven JavaScript runtime, is crucial in this context, enabling the development of highly scalable applications. It marked a revolutionary shift by bringing JavaScript, formerly known for client-side scripting, to server-side scripting. Node.js's rapid performance and ability to handle concurrent requests have made it a popular choice among major tech companies worldwide, including Netflix, LinkedIn, Trello, Uber, PayPal, Medium, eBay, NASA, and more.

The synergy between microservices and Node.js is strong. Node.js is designed for building scalable applications through its non-blocking I/O and event-driven model, making it suitable for data-driven and real-time applications. It excels in areas like real-time collaboration tools, streaming, networking applications, and dataintensive scenarios. Microservices, on the other hand, allow developers to create smaller services that are scalable, independent, loosely coupled, and ideal for complex, large-scale enterprise applications. The essence and objectives of both concepts align at their core, making them highly compatible.

When used together, microservices and Node.js enable highly scalable applications capable of handling millions of concurrent requests without system slowdown. This combination has given rise to cultures like DevOps, emphasizing frequent and faster deliveries over traditional long development cycles. Microservices are closely intertwined with container orchestration, suggesting that they are managed by container platforms, offering a modern approach to designing, developing, and deploying software.

## 3.3 Benefits

Creating an application involves not just cutting-edge technology but also a robust business idea, modern architecture, and a well-defined strategy for success. Employing contemporary software development methods and technologies like Microservices and Node.js in app development brings several distinct advantages:

- Simplified Development of Complex Applications: Large-scale systems are inherently complex. By dividing these systems into smaller, independent microservices, the process of updating, deploying, and maintaining becomes significantly more manageable. This also reduces time and cost since updates are required only for specific parts as needed.
- Well-Structured Applications: Using Node.js in conjunction with microservices makes it easier to design new features and make changes to existing architecture. Microservices are easily deployable and frequently so, allowing developers to focus more on coding and development standards than on troubleshooting build issues.

- **Performance and Scalability:** Node.js and microservices are known for facilitating the development of highly scalable applications. They allow for the easy scaling of smaller components with fewer resources, offering excellent performance and the ability to scale as needed.
- **Code Reusability:** Node.js leverages APIs and modern databases to facilitate the construction of complex applications without extensive effort. The vast array of open-source libraries available accelerates app development. With a unified JavaScript development stack, Node.js enables code reuse between the client-side and server-side.
- Easier Updates and Maintenance: Node.js adopts a modular approach to applications, which, when combined with microservice architecture, results in smoother, easier, and incremental updates. Additionally, the loosely coupled and independent nature of services simplifies system maintenance.
- **Cost-Effectiveness and Faster Time-to-Market:** Node.js is well-suited for microservice architecture, enabling the development of individual components that fit seamlessly into a continuous delivery pipeline. This accelerates the time-to-market of an application.
- **Business-Centric Applications:** Since microservice architecture is divided into smaller components across the business domain, it enhances collaboration and understanding among teams. Furthermore, adding new features to a microservice is much simpler for developers than in traditional monolithic development frameworks.

## 3.4 Node.js Is Good Choice For Microservices Because:

- Superior execution
- Faster execution
- Cost-viable and adaptable
- Easy to keep up and update
- Simplified, particular turn of events
- API uphold
- Wider people group uphold
- Easily accessible frameworks
- Easy expectation to absorb information

This approach allows for the scaling of only the necessary components, thereby saving time and effort, which ultimately translates into cost savings. The relatively easy learning curve of JavaScript, coupled with the flexibility of Node.js and the simplicity of developing with microservices, is beneficial for businesses. It aids developers in creating applications that align with business objectives. The primary aim of both elements (one being a methodology, the other a runtime environment) is to accelerate the creation of scalable applications, thus saving time and costs. Major tech companies around the world are already reaping significant benefits from this potent combination.

Microservices provide an environment of 'smaller applications' that can be scaled easily, while Node.js facilitates the development of complex web applications through unified development, APIs, and a single-threaded asynchronous I/O model. Node.js Web Development Services and Microservices are particularly well-suited for highly scalable, high-traffic, data-sensitive, and real-time complex applications that might prove challenging in a more traditional development approach.

## 4. Research Methodology

The Authority Service Delivery Platform (ASDP) presents a novel architecture that revolutionizes the integration of services from a diverse range of applications and systems. This approach capitalizes on the highly flexible RESTful Services within the framework of Service Oriented Architecture (SOA), enhancing interoperability and scalability. ASDP facilitates the implementation of solutions using industry-standard Web services, which can be seamlessly integrated within its structure. The architecture of ASDP is designed to support both offline and loosely connected applications, enabling them to coexist and interact by making their services mutually accessible. A key aspect of ASDP is its modularity, which allows for integration with a variety of heterogeneous technologies.

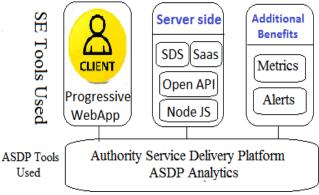


Fig 6: System Architecture

The proposed ASDP engineering Figure 6 is characterized as six highlights to enhance an opportunity to convey and get productivity of the plan, improvement, arrangement and support of each application.

## 4.1 Re-engineering application architecture

Government measure re-designing is an extreme improvement approach that basically inspects, reexamines and re-plans mission item and service measures inside e-Governance space. e-Governance turns into a significant mechanical information and instrument while going through this cycle. The applications that utilize ASDP are re- designed for improving resources, cost and time. The re-designed application depends on Agile SDLC model and re-imagined utilizing ASDP service archive containing the ASDP re-usable space services, ASDP conventional parts, ASDP facilitated services, ASDP new advanced services.

ASDP Architecture Optimization : The proposed ASDP engineering upgrades the application plan, advancement and sending in three phases to be specific plan stage, improvement stage and organization stage. ASDP engineering upgrades the plan stage utilizing the ASDP configurator. The ASDP configurator arranges all the necessities and creates moment review of the application re-produced next to each other. The ASDP configurator designs all the necessities managed by the front-end layer. The front-end layer of the application manages the communication of the client with the application. Regularly the communication of the client with the application would include at least one information and reactions utilizing the application intuitive components, for example, the initial screen, primary menu, structures, structure components, activities and so forth The front- end layer needs to manage each part of the application intuitive components.

On the off chance that we take opening screen that would include header, footer, text, foundation pictures, front-end pictures, symbols, topics, templates and so on The ASDP configurator creates the App details, information determinations and arrangement particulars for any application. In the plan stage CbC is applied for all the App UI necessities. In the advancement stage CbC is applied for all the improvement necessities of the application and Agent is applied for the back-end RESTful web services to enhance the improvement pattern of the App improvement. The turn of events and sending stages are streamlined utilizing "ASDP App pre-form". CbC based ASDP App pre-form is the single paired form for any application. The twofold can be managed and improved for the highlights that are utilized in the ideal application. The ASDP App pre- form utilizes the App details, information determinations and organization particulars to deliver any application on the fly.

In the organization stage execution streamlining is suggested for a

- Client Side execution
- Server side Performance and
- Storage advancement

ASDP engineering permits extra measurements dependent on schedule, gadget and geology. Each App enrolled under ASDP will have extra advantage of dashboards utilizing time measurement (yearly, half early, quarterly, month to month, fortnightly, week by week, day by day, hourly, minutes, seconds), gadget measurement (gadgets on which App was executed) and topography measurement (state, locale, taluk, block, town).

**Reduced SDLC (R-SDLC) :** At the point when CbC is applied on SDLC, the SDLC becomes Reduced SDLC (R-

SDLC). CbC is applied in each progression of SDLC in the proposed model. Necessity gatheringanalysis and configuration periods of SDLC are joined as CbC based prototyping and see in the proposed ASDP design.

Additionally improvement and testing periods of SDLC are joined as standard based security evaluated pre-form with higher configurability file in the proposed ASDP design. As the configurability list builds the new age advancements can be brought into this platform and made reusable and adaptable.

**Data Flow In The R-SDLC :** The data stream in the R-SDLC rearranges the SDLC steps wiping out the plan, improvement and testing stages. Prerequisite social event examination and configuration periods of SDLC are consolidated as CbC configurator and see in the proposed ASDP.

**CbC Configurator :** In the proposed ASDP design model the client is in the nearness of the specialist and arranges the prerequisites on the fly. Accordingly all the necessities are made configurable and moment see of the application re-produced next to each other. The proposed engineering additionally encourages email and SMS see of the last yield of prerequisite assembling and plan for endorsement by different partners which in any case will parcel of time and resources. Different partners can survey, propose changes assuming any and support the plan and generally speaking necessity. Likewise advancement and testing periods of SDLC are joined as standard based security examined pre-form with higher configurability record in the proposed ASDP engineering.

In the following period of design, CbC App pre-form kills the whole turn of events and testing patterns of SDLC. Which in any case is extremely tedious and resource hungry. The application pre-form likewise has a preferred position of following the prescribed procedures, best secure coding and condition of workmanship highlights. As the pre-form is worked with new age includes the configurability file in the prototyping step of ASDP design increments consequently offering condition of craftsmanship innovation, answers for the end clients. CbC based pre-form is the single parallel form for any application. The double can be managed and improved for the highlights that are utilized in the ideal application.

**CbC Based Maintenance :** Support pattern of proposed ASDP engineering incorporates the configurability as each change demand changes in the CbC configurator for each change. Hence every Change Request is delivery flawlessly with no time and resources. In the wake of applying CbC the lithe SDLC model for any ASDP usage with CbC. It could be seen that the quantity of steps of SDLC are completely decreased to one stage for every emphasis rather than six stages. The time that is taken is just that of CbC configurator for each change demand as the CbC based pre-form paired is same for every application. The CbC configurator presents changes just in

the application particular and information details as justified by change that is requested. Application pre form doesn't go through any change. Consequently the ASDP usage dependent on CbC gives the best exhibition in the proposed ASDP design.

**ASDP** Architecture upgrades : Notwithstanding the enhancements done in ASDP design in the territories of plan, advancement and sending of SDLC utilizing the software designing apparatuses, for example, CbC, Agent and so on ASDP engineering use ASDP execution upgrade on the customer side, worker side other than the measurements and cautions.

The Client side execution utilizes Progressive Web App (PWA) for the accompanying unmistakable favorable circumstances

- Access Anywhere
- Direct arrangement
- Promote with SEO
- Always Available
- Easy refreshes
- Safe and secure

The Client side execution is a lot of improved as no different establishment is required, full screen insight, Push notice, utilization of less information, quicker information overabundance, discoverability, offline office and simple upkeep.

The worker side improvements are accomplished through versatile RESTful services, utilization of in memory information base, Software as a Service, ASDP Reusable open API's from nonexclusive metadata and particular areas, software characterized capacity and software characterized network. Moreover ASDP design empowers the advantages of examination and consequences of investigation consolidated back in to the sending for offering improved services and alarms towards tweaking the organization climate which incorporates cloud, SaaS, execution of API's, execution of organization and execution of capacity. These alarms coming out because of the investigation module of ASDP empower better even and vertical scaling. Along these lines ASDP tends to the whole range of Service Delivery Life Cycle of any App compose from conceptualization to plan, advancement, arrangement, calibrating and improvements.

**ASDP Application Evolution :** The firmly coupled engineering has changed throughout timeframe with reusability to upgrade execution. Anyway the inalienable issues of firmly coupled design has driven the applications to move to inexactly coupled engineering to use execution, Scalability and so forth The proposed ASDP has use the advantages of approximately coupled design joined with software designing standards of CbC. Single bunch of code which needs to inspected for each change. Along these lines for each change demand the paired must be re-created subsequent to changing the important code and completing the accumulation. Firmly coupled reusable parts has reusable segments of the application incorporated in the general code. Subsequently the time on improvement of the segments is put something aside for any remaining expansion necessities. The code needs to composed, assembled for each switch that surfaces. In this manner firmly combined with reusable parts is superior to single unit of code than in firmly coupled design. The approximately coupled design isolates the layer hence in each layer the parts can be added, eliminated and supplanted. The CbC based parallel is single time produced paired which utilize the details of use and information to deliver the ideal application. In this manner the inexactly coupled engineering with CbC saves time on the plan, advancement and turn out of an application.

The service repository in the Authority Service Delivery Platform (ASDP) plays a crucial role in registering services along with a key for Interoperability, facilitating the development of new services for end-users. This repository houses government services, state services, reusable components, and query builders. The interoperability of these services is established using common and standardized key elements. These elements can be based on geographical identifiers (like state code, district code, taluk code, block code, village code, etc.), time (year, quarter, month, etc.), metadata standards, and standardized domain key fields such as Aadhaar number, vehicle number, voter ID, PAN ID, PIN number, driving license number, ration card number, telephone number, mobile number, email ID, bank account number, etc. Using these standardized key elements, new services can be efficiently created and made accessible through query builders.

NIC has developed over 4,000 e-Government services deployed nationwide. This data library enables the customization and rapid redeployment of proven e-Government solutions, eliminating the need to design each solution from scratch. As of January 1, 2015, the national e-Transaction count exceeds 93 crores, growing at a rate of 3.3 crores per month. Service innovation with this volume of transactions will lead to a variety (diversified response) and speed (timely response) of new services. The traditional model includes a digital locker for residents, containing all reference documents and using the Aadhaar ID announced by the Government of India.

Tightly Coupled Infrastructure and services are limited by underlying monolithic applications that take a long time to implement a change. Therefore, a loosely coupled architecture with modular services is recommended to be more receptive to changes and to gain flexibility in the system. A Loosely Coupled system refers to an approach to designing interfaces across several layers (modules) to minimize interdependencies, thereby reducing the risk that changes within one module will lead to unexpected changes in others. The proposed ASDP architecture is based on loosely coupled layers, namely the domain layer, core layer, and front-end layer. The core layer adheres to SOA principles, enabling service interoperability and scalability. Component-based Construction (CbC) is applied in both the front-end layer and the domain layer. In this architecture, several application layers are integrated, with each layer being independently operable.

The delivery of CbC based platform is the single execution twofold which can be given to the end client well in front of the application delivery. This progressions the entire application worldview of delivery of an application to the end client. The CbC based platform can produce a remarkable enactment key which is connected to the particular application detail and information determination. After effective arrangement of the prerequisites in the CbC based platform the application detail and information determination is completely prepared for the ideal application. In the wake of arranging, the Agent is made accessible for information services after fruitful testing of the information Push/Pull services. subsequent to giving the one of a kind actuation key the executable tunes to the ideal application. The client can execute this application accordingly just with the novel application key given for that application in the e- administration CbC based platform.

Applying Construction by arrangement for each application in the ASDP platform incorporates the accompanying 4 stages of the SDLC life cycle prerequisite social affair and examination, plan, improvement and Testing. CbC at front-end take cares of UIs, grammar approvals and semantic approvals (approaches). The frontend layer of the application manages the connection of the client with the application. Normally the association of the client with the application would include at least one information and reactions utilizing the application intuitive components, for example, the initial screen, primary menu, structures, structure components, activities and so forth The front-end layer needs to manage each part of the application intuitive components. On the off chance that we take opening screen that would include header, footer, text, foundation pictures, front-end pictures, symbols, topics, templates and so forth The structure would include the structure components, for example, Combo/Spinner, Text field, Text zone, Bar-code, Geo Location, Photo, Check box, Radio Button, Grid and so forth Notwithstanding the above intuitive components the application would likewise include the syntactic and semantic approvals, measure checks, work process prerequisites, authorizations, jobs, validation and so on Also the application may request who, when, where and what the cooperations have occurred. Who shows the client who was validated effectively through the application, when demonstrates the time stamp, where shows the geoarea as well as IP address from where the application was interfaced, what shows the activity completed with the applications and so on In the event that CbC is to be

applied for an application front-end, at that point all the above viewpoints must be made configurable which is exceptionally comprehensive.

#### Configurable boundaries

The configurable boundaries picked to fabricate CbC for the front-end layer of the application are delegated underneath

- □ Principle page components
- Authentication components
- Menu components
- □ Form components
- □ Validations
- Action components
- Responses

**4.2 Overview and assumptions of opensource :** This part means to introduce a bunching calculation, which targets choosing a central hub as for the trust score. As the main hub political race 45 banks on trust score, the top hub is chosen. An edge is fixed to control the size of the group. This is to forestall various little bunches and restricted enormous groups. Various little bunches stuff the arrange and present correspondence overhead. Then again, restricted huge groups overburden the central hub and amplify the energy utilization. The energy of the main hub is observed by the base station and in the event of energy dip under the energy edge, the central hub is reused. As an additional favorable position, this work follows bi-level trust as for constituent and the central hub.

All the previously mentioned focuses legitimize that, the energy utilization of this work is essentially diminished and the organization is dependable. The successful usage of energy clears path for act of spontaneity of the organization lifetime. The whole progression of the proposed calculation is deteriorated into three stages. They are

- 1. Boss hub determination
- 2. Boss hub reusing stage
- 3. Bi-level trust assessment

The main period of this work targets choosing the central hub, in light of the figured trust score by Dempster-Shafer hypothesis. The subsequent stage is answerable for reusing the central hub, when the energy dips under the energy limit. The third stage is worried about the calculation of trust score, to confirm the dependability of the hubs. The third stage

processes the trust score for both constituent and boss hubs. The general trust score relies upon the trust measurements, for example, sending rate factor, parcel consistency factor, battery reinforcement and number of neighbors.

**Presumptions :** This part presents a grouping calculation that depends on trust score. The trust score is registered by the parcel delivery proportion, battery reinforcement and the tally of neighbor hubs. Parcel delivery proportion can decide the sending propensity of the hub and along these lines the conduct of the hub can be judged adequately. Battery reinforcement is the essential prerequisite of any assignment to be refined. This calculation considers battery reinforcement, as an energy depleted hub can't fill its need. A hub is viewed as solid, when it is encircled by many neighbor hubs. Accordingly, neighbor hub include is likewise viewed as in the calculation of the trust score. The proposed calculation well-suits the energy compelled WSN. The central hub reusing measure, further improves the energy protection. The correspondence overhead of the proposed work is low. In substance, the general energy utilization of the framework is low, which thus drags out the lifetime of the organization.

Multicast correspondence is a significant sort of correspondence for IoT as we referenced in the programmed watering framework model. A gathering of gadgets can be constrained by sending single guidance message as opposed to sending one guidance message for every gadget in the gathering, explicitly, as these gadgets work in one geographic territory having similar sort of natural conditions; thusly, their requirement for water is the equivalent. Multicast correspondence lessens the correspondence and energy cost and accomplishes proficient usage of gadget and organization resources. Gathering key foundation is basic to make sure about the correspondence of the multicast gathering and give message secrecy, legitimacy, and trustworthiness. IoT depends generally on sensors which they don"t have an amazing computational ability, memory limit, and furthermore absence of predictable energy, nonetheless, the security arrangements accommodated such gadgets ought to be lightweight and vigorous. In this section, we propose a gathering key foundation convention for secure multicast correspondence utilizing Slepian-Wolf mystery sharing plan which is an upgraded

mystery sharing strategy utilizes lightweight Xor activity rather than computationally hefty polynomials. We have led security investigation utilizing hypothetical and formal assessment utilizing security analyzer instrument to demonstrate the plan accomplishes the security objectives of gathering key foundation, additionally we assess the presentation in term of calculation, correspondence and capacity expenses to demonstrate the plan appropriateness for the IoT climate.

One of the security fundamental prerequisites for bunch openness is of the utmost importance secrecy though unapproved individuals shouldn"t have the option to recuperate the key; it should be recuperated simply by approved/authentic individuals from the gathering. Key verification is to guarantee that the key is appropriated from the approved originator, not from some other unapproved individuals or assailant and key newness is to guarantee that a gathering key has never been utilized. In this way, an undermined bunch key can't make any further harm bunch correspondence. In the proposed convention we give these security basics as we will demonstrate in the security investigation.

The hash work is one of the significant security natives that is utilized in large numbers of the security applications, for example, message respectability check, confirmation, and computerized marks. The cryptographic hash takes a self-assertive size input string and creates a fixed alphanumeric string called hash esteem. The cryptographic hash work has the accompanying properties:

- It possesses a little memory size as the hash yield is fixed whatever the information size is.
- It is computationally quick, contrasting and symmetric encryption hash work is a lot quicker.
- The single direction property implies it computationally infeasible to turn around the hash work despite the fact that an aggressor has the hash esteem (hash yield) he can't get the information esteems, this element is known as the pre-picture opposition.

## 5. Analysis and Results

The experimental results demonstrate that the ASDP instrument saves network energy, ensures quick pernicious hub identification, recognizes shrouded information assaults, and recuperates hubs inside a passable postpone territory. It does these by distinguishing voids utilizing the in-degree and out-level of the hubs and their energy levels. It additionally shows that the ASDP is generally suitable for WSNs.

Figure 7 shows a correlation of organization lifetime between the proposed ASDP and existing RHCS, DRA and ODVA calculations. Organization lifetime is determined, in view of the excess energy of the hub. Leftover energy is nearly more in the ASDP than in different calculations. There is an issue that the ASDP has with voids at the limit. In the event that the limit void passes on, correspondence with the base station won't happen, expanding bundle misfortune and deferral.

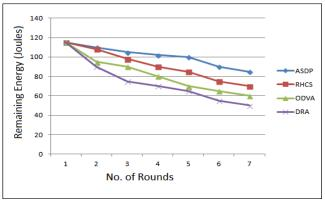


Fig 7: Residual Energy Calculation on Network Lifetime

The ASDP calculation improves network lifetime. Every hub assesses its remaining energy and sends the incentive to the group head. Having gotten the leftover energy of the relative multitude of hubs in the bunch, the hubs with the most noteworthy lingering energy are picked as group heads till bundle transmission starts. Lingering energy is seen at customary time spans. It is seen that the organization's leftover energy is protected preferable in the ASDP over in different conventions. This is on the grounds that the quantity of alive hubs in the ASDP is kept up by identifying and taking out, from the organization, any boundaries to execution. Attributable to the long lifetime of the organization, parcel transmission is finished.

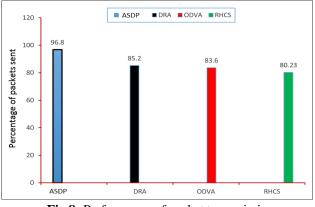


Fig 8: Performance of packet transmission

Figure 8 shows that the ASDP has a higher information sending rate than the RHCS, DRA and ODVA. Here, the quantity of parcels sent by the proposed ASDP and different calculations is analyzed. In our strategy, be that as it may, when the portable hub replaces a void transfer hub, parcels are conveyed absent a lot of information misfortune in transmission. Subsequently, bundle transmission and sending rate show overall an improvement in the ASDP.

Bundle misfortune is relatively lesser in the ASDP than in the ODVA and DRA, on the grounds that void hubs are recognized and quickly supplanted with different hubs. Different techniques supplant hubs, in light of the following accessible neighbor hub. In the ASDP, notwithstanding, supplanting is done distinctly with the versatile hub which has the most energy to endure the longest in the organization. Along these lines, the WSN lifetime is likewise expanded. The ASDP works in a way that is better than different calculations for transmission by identifying and foreseeing void bunches. Through void recognition and void shirking in the organization, the ASDP improves bundle transmission and decreases parcel misfortune. Void-fixed hubs are allowed to be added to the organization, improving bundle transmission without information misfortune.

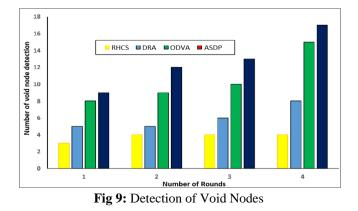


Figure 9 shows that the ASDP distinguishes the presence of voids in a way that is better than the RHCS, DRA and ODVA calculations. At the point when the quantity of rounds

expands, the quantity of voids in the organization likewise increments correspondingly. In the fourth round, we recognized a limit of 17 void hubs utilizing the ASDP. The level of void identification in the organization is superior to that of the RHCS, DRA and ODVA. Figure 9 shows that the ASDP recognizes the greatest number of voids while the ODVA, RHCS and DRA locate the base.

Void hubs are identified at occasional time spans, and the quantity of parcels sent can be decreased more viably than with normal time stretches. Organization lifetime relies upon the identification of void hubs and hub versatility. Hubs that are dynamic in nature devour the most energy for development. In Figure 9, accordingly, we have decreased the speed of single hubs in the ASDP. Nearly sluggish hubs devour less energy, and the quantity of voids in the organization, coming about because of decreased battery levels, is diminished. The chart obviously shows that taking out voids in the organization improves network supportability by keeping up energy levels in the organization.

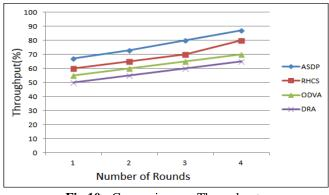


Fig 10: Comparison on Throughput

The ASDP distinguishes and dispenses with more void hubs than the ODVA, RHCS, and DRA techniques. This is on the grounds that the ASDP distinguishes voids utilizing the in-degree and out-level of the hubs, just as their energy levels. The energy level of hubs isn't talked about in different strategies.

Figure 10 shows the throughput esteem with different calculations. Different techniques have a lesser throughput esteem than the ASDP in light of the fact that the group heads send information to the base station through unidentified hand-off voids, particularly at the limit. The throughput of the ASDP framework is improved by expanding the quantity of hubs at the limit group. At the point when more hubs are free for transmission, the exhibition of the bundle delivery proportion of the organization additionally improves. The RHCS neglected to communicate 11% of parcels and the ODVA 9%, while the ASDP sent practically 94% of bundles, missing the mark by a simple 6%. Void disposal in the proposed work improves throughput, which is, to a limited extent, because of the task and substitution of countless hubs downstream.

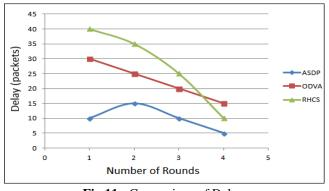


Fig 11: Comparison of Delay

Figure 11 shows delay in the organization, which is estimated as far as such measurements as blockage, CBR, and the quantity of transmission parcels communicated. Given the less quantities of hubs, there is more noteworthy deferral in transmission in the RHCS and ODVA techniques, while the ASDP moves parcels with the least postponement. In the fourth round of emphasis, void hubs are recognized 50 60 70 80 90

100 1 2 3 4 Throughput(%) Number of Rounds RHCS DRA ODVA ASDP 50 and from that point disposed of by the ASDP, diminishing the deferral in communicating bundles in the organization. In the fourth round of cycle, limit hubs send parcels. There are more limit bunch hubs than others, and they help move parcels with the least deferral. Further, it is seen that postponement is settled by eliminating void hubs from the bunch. The expansion of versatile hubs to the limit group builds hub thickness. The thickness of the limit bunch in the ASDP strategy is more than with different calculations, so the exchange of messages to the base station occurs immediately. Hub thickness greaterly affects the organization regarding delay.

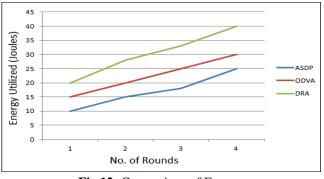


Fig 12: Comparison of Energy

Figure 12 analyzes energy use in the organization. At first, energy is utilized by network hubs for information transmission. Thusly, the void hubs that are presented decrease the organization's energy levels. Voids can likewise be acquainted owing with hub portability. Dynamic hubs devour more energy than different hubs. During every iterative advance of the ASDP, energy is utilized by the hubs and their nonstop energy use in the organization is assessed. These qualities are introduced in Graph 12, and portrays that the ASDP conspire has a more extended lifetime than different calculations. Regarding the energy utilization rate, the ASDP balances out organization lifetime during the recreation. After the consummation of around 3 adjusts, the quantity of dynamic hubs plunges totally for other people, while hubs are as yet alive after the fourth round with the ASDP. This praises the exhibition of the ASDP. Different techniques devour more energy than the ASDP by virtue of voids. The ASDP, then again, devours little energy inferable from the opportune location and evasion of voids.

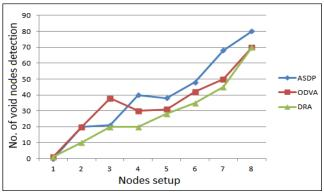


Fig 13: Comparison of Void Node Detection

In different techniques, the void hubs chose are situated in highdensity bunches that devour a lot of energy. All the while, different locales can be truly imbalanced and network lifetime enormously affected therefore. Given that the ASDP has a higher void discovery rate, substitute ways are organized information transmission. In different techniques, nonetheless, groups continue to communicate information through voids, unconscious of their essence, thus squander a great deal of energy. Figure 13 shows how void hubs are recognized with various hub arrangements. Void hubs burn-through the most energy in the organization. The VDV in the ASDP calculation distinguishes voids just as groups that are probably going to pull in voids. Figure 13 likewise shows how bundles are conveyed without voids, and the improved energy of the organization's hubs in the later stages. Further, it portrays how the ASDP contrasts from different techniques in distinguishing voids, and how energy is exhausted at hubs with voids. We see from the chart that network execution is naturally influenced when voids are framed in an organization on the group head or different hubs.

In this section, we have zeroed in on the dynamic choice of a bunch head with void expulsion, void substitution and void treatment. At the point when void sensors are disposed of, the bunch head holds battery power. The deliberate energy level demonstrates that our calculation is superior to other people. In the proposed work, voids are dealt with substitution procedures so persistent information transmission to the base station is guaranteed. Results exhibit that the proposed strategy shows an improvement to existing strategies regarding better delivery proportion and idleness time. From comparative results, it is avowed that the proposed calculation achieves unrivaled transmission of parcels, energy use, and organization lifetime.

#### 6. Conclusion and Future Work

6.1 Conclusion : Authority Service Delivery Platform (ASDP) is proposed improving execution of e- Governance applications by getting building changes utilizing Construction by Configuration (CbC). ASDP sends approximately coupled engineering joined with enhancement applied in each layer (viz textual style end, center and back-end) conveying execution and bringing the time brought down to convey the ideal arrangement. ASDP improves the Software delivery life cycle (SDLC) of each e-Governance application. CbC is applied in each progression of SDLC in the proposed model. Prerequisite social affair examination and configuration periods of SDLC are consolidated as CbC based prototyping and see in the proposed ASDP engineering. Likewise advancement and testing periods of SDLC are joined as standard based security inspected pre-form with higher configurability list in the proposed ASDP design. The Application Service Provider likewise drives profits by ASDP by diminishing the improvement life cycle and utilizing re-usable services and parts. ASP can enhance new services by reasonably joining the accessible re-usable services and parts. Focal Ministries and State Departments can use ASDP via rapidly planning and sending the applications, speedy execution period inside less time and lower cost. Data and services is anyplace, whenever monitorable. Proposed framework additionally gives a viable following and responsible unified services with quality, versatile execution and practicality of new services. Subsequently everything Stakeholders can use ASDP model for viable service delivery with least of Cost, Time and Resources. It based proposed ASDP engineering primarily centers around improving the exhibition, quality, versatility, interoperability and practicality to accomplish extreme objective of improvement with development by design. The future work may zero in on expanding the configurability file with new age highlights, circulated specialist displaying for back-end and SaaS based proposed ASDP engineering.

6.2 Future work : The ASDP design can be made to incorporate the DevOps apparatuses for ace setup the board, continous mix arrangement, delivery and observing. The devices that might be considered are Git, Docker, JenKins, Puppet and Nagios. A portion of the territories would incorporate programmed information base disappointment forecast helped and upgraded outstanding task at hand the board utilizing Machine Learning Databases and improved constant delivery utilizing Micro Services. The programmed level and vertical scaling of information bases is another exploration region which can improve the exhibition of the information bases over a period when the information development hampers the presentation of the information bases. The information can scale out consequently on a level plane and vertically as required when the application actually performs at the front-end as required he without realizing that the information under has filled in terabytes. This could be the following zone were the future examination scientists can come-in and acquire and test the programmed even vertical versatility of information base and exhibitions at the backend. The future examination may likewise investigate offering ASDP application configurator, sending and Application Services as SaaS (Software as a Service) utilizing current age advances, for example, Fog processing and Dew figuring for upgraded cloud organizations.

#### Author contributions

Mr. Mirza Salman Baig: Conceptualization, Methodology, Software, Field study, Data curation, Writing-Original draft preparation, Software, Validation., Field study. Dr. Rajeev G. Vishwakarma: Visualization, Investigation, Writing-Reviewing and Editing.

#### **Conflicts of interest**

The authors declare no conflicts of interest.

## References

- [1] http://w3techs.com/
- [2] http://w3techs.com/technologies/overview/web\_serve r/all

- [3] http://w3techs.com/technologies/overview/javascript\_ library/all
- [4] Cherechi Ndukwe, M. Tariq Iqbal, Xiaodong Liang, Jahangir Khan, Lawrence Aghenta LoRa-based communication system for data transfer in microgrids. AIMS Electronics and Electrical Engineering, 2020, 4(3): 303-325.
- [5] Ohamed M. Albarghot, Mohamed T. Iqbal, Kevin Pope, Luc Rolland . Dynamic modeling and simulation of the MUN Explorer autonomous underwater vehicle with a fuel cell system. AIMS Electronics and Electrical Engineering, 2020, 4(1): 114-131
- [6] Silva, D.R.C.; Nogueira, M.B.; Rodrigues, M.C.; Costa, J.S.; Silveira, D.V.A.; Oliveira, G.M.B. A concrete architecture for smart solutions based on IoT technologies. IEEE Instrum. Meas. Mag. 2019, 22, 52–59.
- [7] Alvisi, S.; Casellato, F.; Franchini, M.; Govoni, M.; Luciani, C.; Poltronieri, F.; Riberto, G.; Stefanelli, C.; Tortonesi, M. Wireless Middleware Solutions for Smart Water Metering. Sensors 2019, 19, 1853
- [8] S. Cimino, J. E. E. Resende and M. I. B. Santos, "A middleware solution for integrating and exploring IoT and HPC capabilities," J. Softw. Pract. Exp. Vol. 49, Issue 2, Page 584–616, 2019.
- [9] Ngu, A.H.; Gutierrez, M.; Metsis, V.; Nepal, S.; Sheng, Q.Z. IoT Middleware: A Survey on Issues and Enabling Technologies. IEEE Internet Things J. 2017, 4, 1–20.
- [10] Razzaque, M.A.; Milojevic-Jevric, M.; Palade, A.; Clarke, S. Middleware for Internet of Things: A Survey. IEEE Internet Things J. 2016, 3, 70–95
- [11] Gao, J, Wang, J & Wang, W 2013, in Proceedings of IEEE 10th International Conference on High Performance Computing and Communications, November 13-15, Energy-efficient Multicast Protocol for Real-time Wireless Sensor Networks, Zhangjiajie, China
- [12] He, J, Ji, S, Pan, Y & Li, Y 2010, in Proceedings of IEEE 30th International Conference on Distributed Computing Systems Workshops, June 21-25, Reliable and energy efficient target coverage for wireless sensor networks, Genova, Italy
- [13] Shelke, R, Kulkarni, G, Sutar, R, Bhore, P, Nilesh, D & Belsare, S 2013, in Proceedings of UK Sim 15th International Conference on Computer Modelling. and Simulation, April 10-12, Energy management in wireless sensor network, Cambridge
- [14] Sharma, V, Patel, RB, Bhadauria, HS& Prasad, D 2016, 'Deployment schemes in wireless sensor network to achieve blanket coverage in large-scale

open area: A review', Egyptian Informatics Journal, vol. 17, no. 1, pp. 45-56

- [15] Liao, WH, Kuai, SC& Lin, MS 2015, 'An energyefficient sensor deployment scheme for wireless sensor networks using ant colony optimization algorithm', Wireless Personal Communications, vol. 82, no. 4, pp. 2135-2153
- [16] Ayadi, A 2011, 'Energy-efficient and reliable Transport Control Protocols for wireless sensor networks: state-of-art', Wireless Sensor Network, vol. 3, no. 3, pp. 106-113
- [17] Wang, SS& Chen, ZP 2013, 'A link-aware clustering mechanism for energy-efficient routing in wireless sensor networks', IEEE sensors journal, vol. 13, no. 2, pp. 728-736
- [18] Rashed, M, Kabir, MH, Rahim, MS, & Ullah, SE 2012, 'Cluster Based hierarchical routing protocol for wireless sensor network', International Journal of Computer and Network Security, vol. 2, no. 5, pp. 128-131
- [19] Sendra Compte, S, Lloret, J, García Pineda, M & Toledo Alarcón, JF 2011, 'Power saving and energy optimization techniques for Wireless Sensor Networks', In Journal of communications, vol. 6, no. 6, pp. 439-459
- [20] Shih, E, Cho, SH, Ickes, N, Min, R, Sinha, A, Wang et al. 2001, in Proceedings of the 7th annual international conference on Mobile computing and networking, July 16, Physical layer driven protocol and algorithm design for energy-efficient wireless sensor networks, Newyork
- [21] Liu, Y, Elhanany, I & Qi, H 2005, in proceedings of IEEE International Conference on Mobile Adhoc and Sensor Systems Conference, November 7, An energyefficient QoS-aware media access control protocol for wireless sensor networks, DC, Washington
- [22] Xia, F, Yang, X, Liu, H, Da, Z & Zhao, W 2011, 'Energy-efficient opportunistic localization with indoor wireless sensor networks', Computer Science and Information Systems, vol. 8, no. 4, pp. 973-990.
- [23] Zhang, B & Yu, F 2008, in proceedings of International Conference on information and automation, June 20-23, An energy efficient localization algorithm for wireless sensor networks using a mobile anchor node, Changsha, China
- [24] Chamam, A & Pierre, S 2009, 'On the planning of wireless sensor networks: Energyefficient clustering under the joint routing and coverage constraint', IEEE Transactions on Mobile Computing, vol. 8, no. 8, pp.1077-1086